



About LLU

Loma Linda University

https://www.privateschoolreview.com/loma-linda-academy-profile

A Seventh-day Adventist University

About Loma Linda University

About LLU

A Seventh-day Adventist University

Loma Linda University is a Seventh-day Adventist organization with more than 4,400 students located in Southern California. Eight schools comprise the University organization. We share our campus with six hospitals where students receive hands-on training. More than 100 programs are offered by the schools of Allied Health Professions, Behavioral Health, Dentistry, Medicine, Nursing, Pharmacy, Public Health and Religion. Curricula offered range from certificates of completion and associate in science degrees to doctor of philosophy and professional doctoral degrees. In addition, Loma Linda University also offers several distance education programs. Students from more than 80 countries around the world and virtually every state in the nation are represented in Loma Linda University's student body.

Many Strengths. One Mission.

It's the creative thinking, unique perspectives and individual dreams of many that continue to help us transform the world and shatter barriers in the healthcare industry. As a private health sciences university, we are working together to learn, explore and find life-saving treatments to help our local neighborhoods and the underserved populations around the world. There's no limit to what we can do.

Story of Loma Linda

Loma Linda was established on Aug. 26, 1905 as Loma Linda Sanitarium thanks to the visionary efforts of Seventh-day Adventist pioneer, Ellen G. White. Over the past 100 years, we have always focused on our mission "to continue the teaching and healing ministry of Jesus Christ" and applying whole person care to every patient.

We continue to expand our healthcare treatments around the world and in our communities. By the year 2020, we will welcome an exciting addition to our campus with a new 16-story adult hospital and expanded children's hospital thanks to Vision 2020: The Campaign for a Whole Tomorrow.

About Loma Linda University Health

Quick Facts

Who Are Seventh-day Adventists?

Mission and Values

Spiritual Plan 2016-2020

History

Leadership

Offices and Services Directory

Social Media

News

Policies

Contact Us

Diversity and Inclusion





OUR CAMPUS IS YOUR PLAYGROUND

School is hard, but balance is crucial. Whether it's a hike with friends, a weekend volunteering, an international mission trip or a weekly Sabbath church service – our campus is yours to embrace.



MAKE YOUR IMPACT

Join our commitment to selfless service for mankind with mission-focused learning opportunities.

Choose where you want to serve.



* HOME / CAMPUS AND SPIRITUAL LIFE / PLAN A VISIT

Plan a Visit



Experience LLU

Student Services Student Activities University Spiritual Care Ways to Serve Wil Alexander Wholeness Series **Housing & Dining** Student Health Service Plan a Visit

MAKE YOUR IMPACT

Join our commitment to selfless service for mankind with mission-focused learning opportunities.

Choose where you want to serve.



Our Mission

Loma Linda University's mission is "to continue the teaching and healing ministry of Jesus Christ."

SEE OUR MISSION

Outreach Spotlight: Clinic with a Heart

Every year, the School of Dentistry holds Clinic with a Heart, where free dental care is offered to our community.

LEARN MORE

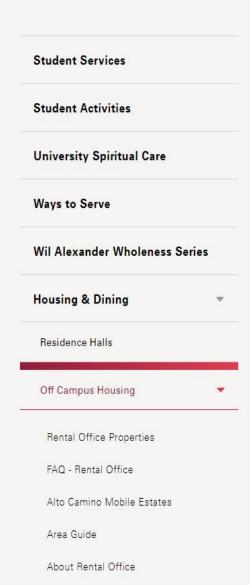


Off Campus Housing



Loma Linda University Foundation Rental Office offers an extensive list of off-campus rental housing opportunities for students and furnished short-term rental properties for patients. Our motto is "We're here to help." Our staff is friendly, responsive and understanding of your needs.

Rental Properties Close to Campus Our office manages multiple rental properties within
walking or biking distance to Loma Linda University. Browse through our list of available
properties.





HOME / CAMPUS AND SPIRITUAL LIFE / HOUSING & DINING / RESIDENCE HALLS

Residence Halls



LINDSAY HALL **DANIELLS HALL**

For women

For men and women

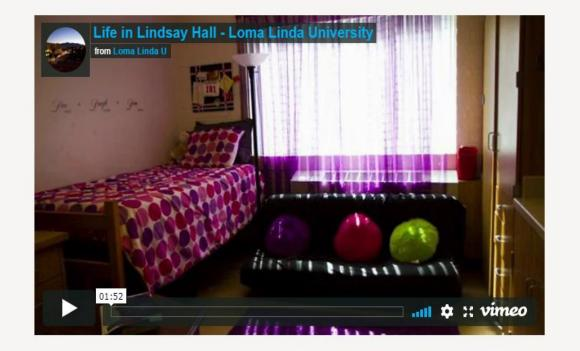
Student Services Student Activities University Spiritual Care Ways to Serve Wil Alexander Wholeness Series **Housing & Dining** Residence Halls Lindsay Hall

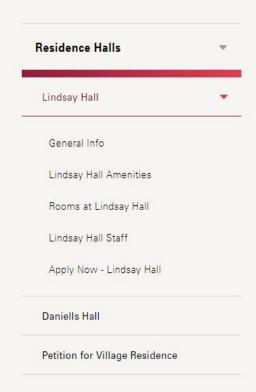
Daniells Hall



* HOME / CAMPUS AND SPIRITUAL LIFE / HOUSING & DINING / RESIDENCE HALLS / LINDSAY HALL

Lindsay Hall







STEP 2 OF 4 - PROGRAM DETAILS

Why LLU?

Find A Program

Program Details

Take note of each line - you will be able to create a PDF at the end of your experience for future reference. Don't worry, financial and student life information will be provided in the next few pages.

Lifestyle Management, MPH (Online) School of Public Health

Description

The Lifestyle Management Program is designed for students who want to be working in prevention of chronic diseases designing and implementing preventive programs for corporations and community organizations. The program is also indicated for health professionals to empower them to provide lifestyle change interventions and promote healthy behaviors for patients. The curriculum emphasizes interventions based on scientific data and established behavioral and learning theories that promote individual and public health through the processes of education, health behavior change, and health promotion. The program also focuses on teaching public health practice classes that are needed to possess core skills in public health, in evaluation the scientific literature, and in understanding and applying the science of disease prevention in the context of mind-body interaction. More practice-oriented classes teach the scientific basis and applications of exercise and nutrition counseling, tobacco cessation, and health behavior-change techniques.

Prerequisites

Anatomy and Physiology

Application Deadlines

There are currently no published application deadlines for this program

Admission Requirements

To be eligible for admission to the MPH program, you must have completed a bachelor's degree or equivalent from an accredited college or university with a grade point average (GPA) of 3.0 or better (on a 4.0 scale). A limited number of students whose background and experience show potential for success but whose GPAs are less than 3.0 may be admitted on a provisional basis. Graduate Record Examination (GRE) or MCAT scores are required. the TOEFL exam is required, if applicable.





STEP 3 OF 4 - FINANCIAL SUMMARY

Why LLU?

Find A Program

Program Details

3 Financial Summary

Lifestyle Management, MPH (Online) School of Public Health

Expected Cost of Attendance Academic Year 2018-2019

Year of program:	Year 1
Tuition	\$34,010
Fees	-
Books & Supplies	\$545
Instruments	-
Misc (e.g., Boards, Licensing exam, Uniforms)	-
Total	\$34,555

Notes

Expected costs for the 2018-2019 academic year are based on full time attendance. From year to year, increases are anticipated consistent with inflation in the professional education sector.

Click here for living expenses





Why LLU?

Find A Program

Program Details

Financial Summary

Lifestyle Management, MPH (Online) School of Public Health

Expected Cost of Attendance Academic Year 2018-2019

Year of program:	Year 1
Teal of program.	Teal I
Tuition	\$34,010
Fees	-
Books & Supplies	\$545
Instruments	-
Misc (e.g., Boards, Licensing exam, Uniforms)	-
Total	\$34,555

Notes

Expected costs for the 2018-2019 academic year are based on full time attendance. From year to year, increases are anticipated consistent with inflation in the professional education sector.

Click here for living expenses

Estimated Living Expenses Academic Year 2018-2019, off campus, with a roommate

7.00.00.00.00.00.00.00.00.00.00.00.00.00			
Year 1	Year of program:		
9	Months enrolled:		
-	Room & Board		
-	Transportation		
-	Personal Expenses		

Notes

- Amounts are what a student can apply to borrow for the number of months shown in each academic
 year based on living off campus with a roommate and not with a relative.
- International students need to calculate 12 months of living expenses based on the numbers listed here.
- In general, to qualify for financial aid a student must be enrolled at least half time taking degree requirements. Half time is 6 units in a quarter for undergraduate programs and 4 units in a quarter for graduate programs.



STEP 1 OF 4 - FIND A PROGRAM





Why LLU?



Get specific and discover practical requirements for your educational dreams. Find the program or area of study that intrigues your mind by using one or more of the drop-down menus below or by typing a keyword in the search box.

Find a Program:		
- Select Program -		•
Or Filter by School:	Degree Type:	
- Select School -	▼ - Select Degree -	
Keyword Search (optional):		

Search for a Program

Search Results

Program Name	School	Degree
Advanced Practitioner Respiratory Care, BS	School of Allied Health Professions	BS
Advanced Practitioner Respiratory Care, BS (Online)	School of Allied Health Professions	BS
Anatomy, PhD	School of Medicine	PhD
Bioethics, MA	School of Religion	MA
Biology, MS	School of Medicine	MS
Biology, PhD	School of Medicine	PhD
Cardiac Electrophysiology Technology, AS	School of Allied Health Professions	AS
<u>Chaplaincy, MSChap</u>	School of Religion	MSChap
Child Life Specialist, MS	School of Behavioral Health	MS
Clinical Laboratory Science, BS	School of Allied Health Professions	BS
Clinical Mediation, PB CERT	School of Behavioral Health	PB CERT
Coding Specialist, Cert	School of Allied Health Professions	Cert
Communication Sciences and Disorders (Comm Sci Transitional Program), MS	School of Allied Health Professions	MS
Communication Sciences and Disorders, BS	School of Allied Health Professions	BS
Communication Sciences and Disorders, MS	School of Allied Health Professions	MS
Computed Tomography (CT) & Magnetic Resonance	School of Allied Health Professions	Cert







"Sacred Work is the expression of God's love in the work we do every day. It is seeing our work as a spiritual path."

- Sandy Wyman Johnson

So how does this play out in reality?

A young medicine grad, who serves in a public institution, recently reported that on a follow-up visit for an exceedingly complex and delicate surgery his patient nearly broke down saying, "Aww, Doc, I think I am going to cry 'cause you prayed with me before my surgery."

If you would like an education that teaches you when and how to respond to the spiritual needs of your patients and clients - then may the next pages ignite an exciting life.

Find a Program